



Postural Seating



seating • standing • toileting • bathing changing • showering desks • tables • sleeping • therapy sensory • moving • handling

supporting children and their families for life

Smirthwaite / welcome

welcome

Since 1986, Smirthwaite has developed and retained its reputation as one of the leading designers & manufacturers of special needs equipment. In that time, we have dedicated ourselves to finding and providing effective solutions that offer significant benefits to babies, children & young adults in their daily lives. Working closely with children, parents, carers and therapists, we have developed a comprehensive range of seating, standing, tables, desks, toileting, bathing, changing, showering, moving & handling, sleeping, therapy and sensory products.



Innovation in our design

Special needs equipment is often overly complex, difficult to use and expensive to maintain. At Smirthwaite, we believe in well-made, easy to use products that stand the test of time. Through close consultation with leading therapists, parents and end users, we ensure our designs offer numerous clinical benefits whilst maintaining a customer-centric and innovative approach.

Easy to clean

All of our products are easy to clean. For instance, our wooden chairs have anti-microbial properties that ensure surfaces are kept hygienic. This helps to reduce any risk of cross infection and is especially useful in multi-user environments such as nurseries and schools.

All our upholstery is carefully chosen due to its clever material make up that contains antibacterial agents that help against the spread of MRSA, E coli and other bacteria. The Dartex upholstery on our Sleep systems, Juni's and Strato's contains Biostatic (anti-mycotic) coatings and this provides an impenetrable barrier to virus and bacteria.

For home or school

Smirthwaite / contents

Whether for home or school, good posture is at the heart of our special needs chairs. Good posture is crucial in so many ways and our paediatric seating range offers some huge henefits:

- Correctly fitted special needs chairs help children focus on their school work or tasks at home
- Helps children to join in with their friends
- By easing pressure on the digestive system, there is less risk of pain and discomfort when eating
- By reducing the stress and strain of poor posture, children can physically and mentally relax
- All of the above can lead to a happier, more confident child.

Every child is unique and special and many of our products can be tailored to fit specific needs. Don't be afraid to ask us about customising our products for your child.

Take a look at our range of special needs chairs and call us today with any questions – our friendly customer support team are here to help.

Levitex®

We recently introduced pressure care relief technology in partnership with Levitex across our seating and changing bench products. Leviext Foam is an innovation in PU foam, combining the comfort of latex with PU foam characteristics, and helps correct individual's posture and improve quality of life. The gravity defying foam technology is recommended for use in seating; it has excellent body pressure distribution and keeps soft while offering great support.



The Levitex symbol features on all of our products where it is available as an added extra.

Warranty & servicing

All of our products come with a two year warranty as standard. An inspection, maintenance, service and repair facility for all Smirthwaite products is available to you, for complete peace of mind. This can be scheduled at a time that is convenient for you.

Call our Customer Services team today on **+44 (0)1626 835552** or e-mail **info@smirthwaite.co.uk** to book your service, inspection or repair.

contents

seating

asiento	4
brookfield	6
corner chair	16
hardrock	18
heathfield	22
indiG0	30
juni	34
samba	40
strato	45
zoomi	49



added extras

harnesses	54
colours	55

Developed alongside input from clinical professionals, the Asiento is a strong and highly adjustable chair suitable for children from 1 year old to young adults with moderate to complex needs. Created to improve postural support and symmetry, the Asiento delivers many clinical benefits whilst being functional too.

It's durable

Accessories are attached to the chair's strong central column making the Asiento robust and sturdy.

Dynamic back

The The dynamic back is great for those who have dystonic body movements. The backrest will move with the user and then gently return them to the correct sitting position.

Easy to use tray

The universal tray is easily attached to the armrests. The tray adjusts with the armrests to allow for use on all seat widths and also indepth, providing the best fit possible for all sized users.

Quiet electric hi-lo base

With the electric hi-lo base, users can smoothly raise and lower the chair to the desired height with a user-operated remote control. It's quiet too, helping those who are sensitive to sound.

Closer Contact

The open design of the chassis and pushbike handles allows carers to get close to the backrest. This is especially useful for upper-limb therapy, crossing midline, administering care and calming the user after an epileptic fit or when anxious.

designed specifically
for children, teenagers
and young adults with
moderate to
complex needs

New deluxe colour range

The following colour options apply to the Asiento:





Standard key features



Bodypoint harness



Adjustable side supports



Dynamic back & lap stra



Flip-up footrest & multipositional leg rests

Asiento technical data

all dimensions in mm unless otherwise state

	Size 1	Size 2	Size 3
Code	1011	1012	1013
Age range	1-6 years	6-12 years	12-18 years
Max user weight	80kg	80kg	120kg
Seat depth (min-max)	190-335mm	290-470mm	365-600mm
Seat width	285mm	410mm	480mm
Back rest height	350-430mm	420-510mm	490-590mm
Seat height from floor	290-565mm	290-565mm	490-740mm
Lower leg length (seat to footplate)	210-320mm	210-320mm	310-560mm
Armrest height (min-max from seat)	110-325mm	110-325mm	110-325mm
_ateral supports travel adjustment	50mm	65mm	65mm
Hip guide travel adjustment	70mm	70mm	70mm
Abduction pad travel adjustment	50mm	50mm	50mm
Adduction pad travel adjustment	50mm	50mm	50mm
Chest width	250-350mm	250-390mm	310-440mm
Armrest angle (forwards/backwards)	90°/90°	90°/90°	90°/90°
Back angle (forwards/backwards)	10°/32°	10°/32°	10°/32°
Footrest angle (forwards/backwards)	90°/20°	90°/20°	90°/20°
Footplate Angle (plantarflexion/dorsiflexion)	45°/25°	45°/25°	45°/25°
Abduction angle	23°	23°	23°
Adduction angle	23°	23°	23°
Tilt in space (forwards/backwards)	10°/20°	10°/20°	10°/25°
Tray size	660 x 440mm	660 x 440mm	660 x 440mm
Seat width between thighs	230-370mm	260-390mm	332-445mm



brookfield

a robust and
customisable chair
available with a high or
low back

Increased stability

The Brookfield is a robust chair for children from 2 years old to young adults who require moderate levels of postural support when seated. The Brookfield has a unique moulded back as standard to promote central alignment whilst your child is seated.

Greater adjustability

The Brookfield offers seat height and depth adjustability. As an additional feature, the back can also be adjusted in height. This allows even greater flexibility and enables the chair to grow with your child. The Brookfield chair comes complete with moulded back, contoured seat, a buckle pelvic strap and height adjustable armrest as standard.

Perfect for customisation

Each child is unique, which is why the Brookfield has been carefully designed to provide your child with a high level of customisation; this means that the needs of your child are brought to the forefront. By using the chair and the accessories together we can offer a highly tailored solution.



Moulded back



Standard key features

Contoured seat



Buckle pelvic strap



Height adjustable arm rests

Brookfield technical data

all dimensions in mm unless otherwise stated

Please choose your Code from High (HB) or Low (LB) back chair.

Instructional video available online

Code	Size	Seat height*	Width	Seat depth	Back height	Max. user weight (kg)	Product weight (kg)
6569	0LB	205-280	280	210-310	315-415	45	10
6570	0HB	205-280	280	210-310	390-490	45	12
6571	1LB	255-330	325	220-320	365-490	55	12
6572	1HB	255-330	325	220-320	465-585	55	14
6573	2LB	280-380	365	275-385	410-530	65	18
6574	2HB	280-380	365	275-385	495-615	65	20
6575	3LB	345-445	435	355-465	450-590	75	23
6576	3HB	345-445	435	355-465	530-670	75	25
6577	4LB	425-575	435	425-570	505-645	85	28
6578	4HB	425-575	435	425-570	570-710	85	30



The Brookfield chair comes complete with moulded back, contoured seat, a buckle pelvic strap and height adjustable armrest as standard. Available in bariatric sizes up to a user weight of 150kg. Please contact us for further details.

^{*}Height of chair with contoured seat, the height with a flat seat is 25mm less.

brookfield hi-lo

the chair is easily operated making it ideal for the classroom

With the addition of the electric hi-lo base, the brookfield chair reaches new heights and can be easily operated by the user or carer. We've also created the brookfield hi-lo+ which includes a Tilt-in-Space (TiS) feature for additional benefits gained from being in a tilted position.

Improved usability

The chair's excellent functionality makes it great for the classroom. Using a powerful actuator and user-operated remote control, the Brookfield hi-lo can be smoothly raised or lowered to suit various activities - improving engagement and inclusivity.

Comfortable resting position

Often with increased activity comes the need for rest. With the Tilt-in-Space functionality on the Brookfield hi-lo +, the user can be smoothly moved into a resting position without the need to transfer.

The ability to tilt back provides therapeutic benefits too, especially for resting after seizures or to help alleviate pressure in the body. With its easy to operate leaver, there is no strain on the carer or therapist.

Postural support

Brookfield hi-lo has all of the postural support and customisation options featured on the standard Brookfield. This means that each chair can be adjusted to suit the unique needs of the user to help reach an optimal sitting position.









Moulded back



Contoured seat



Buckle pelvic strap



Height adjustable arm rests

Electric hi-lo base

Brookfield hi-lo technical data

Please choose your Code from High (HB) or Low (LB) back chair.

Instructional video available online

Code	Size	Tilt in Space*	Seat height*	Width	Seat depth	Back height	Footrest length	Max. user weight (kg)
6581	1LB	30	450-700	325	220-320	365-490	240-310	55
6582	1HB	30	450-700	325	220-320	465-585	240-310	55
6583	2LB	30	450-700	365	275-385	410-530	300-400	65
6584	2HB	30	450-700	365	275-385	495-615	300-400	65
6585	3LB	30	450-700	435	355-465	450-590	300-430	75
6586	3HB	30	450-700	435	355-465	530-670	300-430	75
6587	4LB	30	450-700	435	425-570	505-645	350-480	85
6588	4HB	30	450-700	435	425-570	570-710	350-480	85

The Brookfield chair comes complete with moulded back, contoured seat, a buckle pelvic strap and height adjustable armrest as standard. Available in bariatric sizes up to a user weight of 150kg. Please contact us for further details.





 $^{^*}$ Height of chair with contoured seat, the height with a flat seat is 25mm less.

brookfield

optional accessories



Moulded t-shaped back¹

CODE BK059, BK061, BK063, BK065 *BK060, BK062, BK064, BK066 Enables loose contour with the body Positions asymmetric lateral support



Moulded back with cut-out lateral supports¹

CODE BK019, BK021, BK023, BK025 *BK020, BK022, BK024, BK026 Enables close contour with the body Positions asymmetric lateral support



Backrest extension support

CODE HT006 - HT010 Provides back and head support



Flat t-shaped back1

CODE BK067, BK069, BK071, BK073 *BK068. BK070. BK072. BK074 Enables asymmetrical position of quick fix supports




Flat back with cut out for lateral supports¹

CODE BK035, BK037, BK039, BK041 *BK036, BK038, BK040, BK042 Positions asymmetric lateral support



Fully adjustable back¹

CODE BK083, BK085, BK087, BK089 *BK084. BK086. BK088. BK090 Facilitates quick fix lateral and pelvic supports



Quick fix lateral supports (pair)1

CODE WG004 - WG006 (fixed) WG001 - WG003 (flexi) Tray with cut outs available

Quick fix pelvic supports (pair)¹

CODE WG007 Provides additional trunk and hip support



Strap for lateral supports¹

Fixing with a buckle CODE ST020 - ST022 Fixing in velcro CODE ST046 - ST049



Pelvic cushions - double thickness (pair)3

CODE CS050 - CS090 Decrease seat width. Available in various sizes. Supplied loose but can be attached with velcro on request

brookfield

optional accessories



Pelvic wedge cushions (pair)²

CODE CS095 - CS126 Provides additional support Available in various sizes



Pommel CODE PL010, PL012, PL013 Encourages hip abduction



4-point pelvic strap¹ CODE HN070 - HN073 Provides firm contoured support to stabilise hip position Available in sizes 1 - 4



Pelvic cushions - single thickness (pair)2

CODE CS005 - CS045 Provides hip and thigh support Available in various sizes




Lumbar pad

CODE PD007 - PD010 (moulded backs)



Sacral pad

CODE PD018 - PD021 (moulded backs) PD013 - PD016 (flat backs) Assists in maintaining pelvic position



2 Available in sizes 75x50mm, 75x62mm, 75x75mm, 100x75mm



¹ For low & high* back; available in sizes 1 – 4

² Available in size 25mm, 38mm, 50mm, 62mm & 75mm 3 Available in sizes 25+25mm, 38+25mm, 50+25mm & 62+25mm

brookfield

optional accessories



Independent adjustable footrest

CODE 4187

Portable, height and angle adjustable foot support

Can be used with a variety of products



Kicking board¹

CODE KB006 - KB009

Maintains foot position

Recommended for a child who wraps feet around chair legs



Mobile dolly base CODE DL001 - DL005

Facilitates easy manoeuvrability



4 glisdomes

CODE GD001

Comes complete with screws to fix under chair leg



Knee blocks

CODE KN001
Provides knee position
Encourages hip abduction



Tray

CODE TR002 - TR005

Provides trunk support

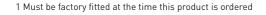
Additionally can be used for activities, playing and feeding




Independent adjustable split seat¹

CODE SE021 - SE024

Accommodates leg length discrepancy Only available with sizes 1 – 4 chairs









Ski & half footrest

CODE SK007 - SK011 Provides foot support and offers greater stability



Ski & full footrest

CODE SK018 - SK022 Provides foot support and offers greater stability



Reversible footboard

CODE FB001 - FB005 Provides foot support



Folding footrest¹

CODE FR014 - FR017
Facilities standing transfer
Foot plates fold away to the side



Adjustable footrest

CODE FR001 - FR004
The sides help to keep feet contained
Easy to adjust footrest



Prevents unwanted chair movement

Footplate & straps²

CODE FP002 - FP005
Ensures that feet are firmly in position



Minimum raise mobile base

CODE MB001 - MB004
Facilitates standing transfer
Easy manoeuvrability
Only available with sizes 1 - 4 chairs



Adjustable height push handle³

CODE PH016, PH018, PH020, PH022, PH024 (low back chairs) Adjusts to achieve optimum push position



4 mobile legs with 75mm castors


CODE LG001 - LG005 Facilities in moving the chair Castors can be locked

¹ Must be factory fitted at the time this product is ordered

² Available on Mobile Dolly Base, Reversible Footboard and Skis with Half & Full Footrest

³ Adjustable height push handle codes for high back chairs PH017, PH019, PH021, PH023, PH025; Also available for fixed height (codes PH030 – PH033)

brookfield all optional accessories



	Size 0	Size 1	Size 2	Size 3	Size 4
Lower leg & seat accessories	Code	Code	Code	Code	Code
ski & half footrest	SK007	SK008	SK009	SK010	SK011
ski & full footrest	SK018	SK019	SK020	SK021	SK022
reversible footboard	FB001	FB002	FB003	FB004	FB005
adjustable footrest	FR001	FR002	FR003	FR004	FR004
folding footrest	FR014	FR015	FR016	FR017	FR017
footplate and straps ¹	FP002	FP003	FP004	FP005	FP005
independent adjustable footrest	4187	4187	4187	4187	4187
mobile dolly base	DL001	DL002	DL003	DL004	DL005
kicking board	KB006	KB007	KB008	KB009	KB009
knee blocks	KN001	KN001	KN001	KN001	KN001
minimum raise mobile base	KINUUT	MB001	MB002	MB003	MB004
	00001				
4 glisdomes complete with screws	GD001	GD001	GD001	GD001	GD001
4 mobile legs with 75mm castors	LG001	LG002	LG003	LG004	LG005
Seat accessories	DI 040	DI 010	DI 010	DI 010	DI 010
pommel	PL013	PL010	PL010	PL012	PL012
Tray accessories	TDOGO	TDORO	TD07/	TDOOF	TDOOS
wooden tray	TR072	TR073	TR074	TR005	TR005
quick release plastic tray	TR102	TR103	TR104		
tray with wing cutout		TR008	TR009	TR010	TR010
Back accessories					
strap for lateral wings (buckle fixing)		ST020	ST021	ST022	ST022
strap for lateral wings (velcro fixing)		ST046	ST047	ST048	ST049
25mm spacers to reduced depth. low back#	BK001	BK003	BK005	BK007	BK009
25mm spacers to reduced depth. high back #	BK002	BK004	BK006	BK008	BK010
lumbar pad for moulded back	PD007	PD008	PD009	PD010	PD010
lumbar pad for flat back	PD002	PD003	PD004	PD005	PD005
sacral pad for moulded back	PD018	PD019	PD020	PD021	PD021
sacral pad for flat back	PD013	PD014	PD015	PD016	PD016
backrest extension support	HT006	HT007	HT008	HT010	HT010
headrest fully adjustable	HT001	HT002	HT003	HT005	HT005
Other accessories					
four point harness	HN002	HN003	HN003	HN004	HN004
waistcoat harness - small	HN009	HN009	HN009		
waistcoat harness - medium			HN010	HN010	
waistcoat harness - large				HN011	HN011
groin harness	HN039	HN040	HN040	HN041	HN041
adjustable height push handle (low back)	PH016	PH018	PH020	PH022	PH024
adjustable height push handle (high back)	PH017	PH019	PH021	PH023	PH025
fixed height push handle	PH030	PH031	PH032	PH033	PH033
Cushions	111000				. 11000
25mm pelvic cushions (pair)	CS005	CS006	CS007	CS008	CS009
38mm pelvic cushions (pair)	CS014	CS015	CS016	CS017	CS018
50mm pelvic cushions (pair)	CS023	CS024	CS025	CS026	CS027
62mm pelvic cushions (pair)			CS025 CS034		
	CS032	CS033		CS035	CS036
75mm pelvic cushions (pair)	CS041	CS042	CS043	CS044	CS045
25+25mm pelvic cushions (pair)	CS050	CS051	CS052	CS053	CS054
38+25mm pelvic cushions (pair)	CS231	CS232	CS233	CS234	CS235
50+25mm pelvic cushions (pair)	CS077	CS078	CS079	CS080	CS081
62+25mm pelvic cushions (pair)	CS086	CS087	CS088	CS089	CS090
75x50mm pelvic wedge (pair)	CS095	CS096	CS097	CS098	CS099
75x62mm pelvic wedge (pair)	CS104	CS105	CS106	CS107	CS108
75x75mm pelvic wedge (pair)	CS113	CS114	CS115	CS116	CS117
75x100mm pelvic wedge (pair)	CS122	CS123	CS124	CS125	CS126
			1		

 $[\]ensuremath{\text{\#}}$ Must be factory fitted at the time of order





¹ Available on mobile dolly base, reversible footboard and skis with full footrest

corner chair

floor sitter with high levels of adaptability to develop balance as the child grows



Floor level support

Our Corner Chair is ideal for young children from the age of 8 months who need to develop sitting balance. During floor sitting, some children are inclined to fall back or sideways if they overstretch or lose concentration. The pommel at the front is designed to keep legs abducted to promote a stable posture.

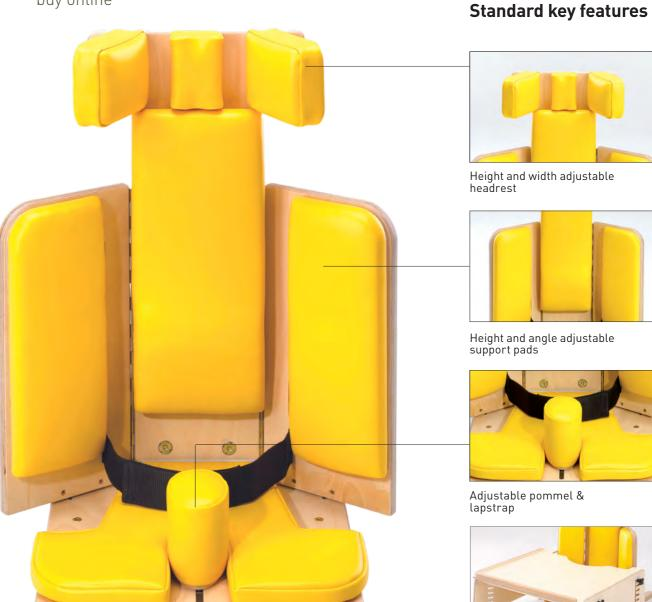
Our Corner Chair is designed to provide support at the back and sides of children to improve their sitting balance. This encourages social interaction and allows them to engage in floor-based activities without the risk of falling over.

Maximum adjustability

The Corner Chair offers high level of adjustability in the back, side angle, side pad, headrest and pommel. This means that the chair can be positioned to suit your child's individual needs whilst also enabling the chair to easily grow with your child.

Corner Chair can be used at higher level when attached to the Ladder (Codes 4373 - 4375). Please see page 106 for details.





Optional table tray accessory
Ideal for activity work, feeding or

Corner Chair technical data

all dimensions in m

aı	it ullilelisiolis i						
	Code	Size	Height range	Width	Seat depth	Max. user weight (kg)	Product weight (kg)
	5501	1	410-520	400	300	85	10
	5502	2	520-660	400	300	85	12
	5503	3	550-690	450	350	85	14

Table tray technical data

all dimensions in mm

Code	Size	Height range	Width	Depth	Product weight (kg)
5521	1	130-280	600	600	8
5523	2	345-545	600	600	10



hardrock

chair for children & young adults who are prone to rock

Robust and durable

The Hardrock is an extremely durable and robust chair that has been specifically designed for children to young adults who are prone to rock repetitively. The Hardrock provides moderate levels of postural support and is suitable for both school and home environments.

Tailoring to the child's needs

It can be a challenge to engage children with complex learning difficulties in educational and everyday activities. The Hardrock tackles this issue and offers a positive solution. It provides a safe environment and one that is conducive to learning.

Posture matters

The Hardrock uses an anti-thrust system and anterior pad to provide secure postural management within clearly defined boundaries. Thoracic supports and stabilisers are available for children who exhibit sideways motion.



an extremely durable

Standard key features



Hardrock technical data

all dimensions in mm unless otherwise stated

Instructional video available online

Code	Size	Seat height	Width	Seat depth	Back height	Max user weight (kg)	Product weight (kg)
8201	1	220-315	290	230-305	300	50	35
8202	2	260-410	350	300-415	390	60	35
8203	3	290-440	430	370-485	470	70	40
8204	4	375-525	470	400-550	575	90	50

Sizes 1, 2 & 3 of the Hardrock chair come complete with adjustable armrests, anti-thrust seat cushion, tray, buckle pelvic strap with pad and transporter base (consists of skis with transporter wheels and integrated footboard).

Size 4 of the Hardrock chair comes complete with adjustable armrests, anti-thrust seat cushion, tray, a buckle pelvic strap with pad and mobile base with push handle.



hardrock

optional accessories



Padded tray insert (fitted top)¹

CODE TR035 - TR037 Provides comfort and protection



Padded tray insert¹

CODE TR031 - TR033 Provides extra comfort and protection Fitted underneath the tray



Front tray retaining strap¹

CODE ST053

Secures the tray and keeps the tray in the desired position



4-point pelvic strap¹

CODE HN074 - HN076 Firm support to stabilise hip position



Increased height backrest (extra 100mm)²

CODE BK155 - BK157 Provides extra back support for taller children



Pommel¹

CODE PL020 - PL021 Encourages hip abduction



Rear tray retaining strap¹

CODE ST054

Secures the tray and keeps the tray in the desired position



Side tray retaining strap¹

CODE ST055

Secures the tray and keeps the tray in the desired position



Trunk supports with straps²

CODE SP010 - SP011 Provides additional trunk support



Mobile base with push handle

CODE MB010 - MB012 Enables child to be easily moved whilst seated Comes as standard for size 4 only



Footplate & heel bar

CODE FP017 - FP019 Provides extra foot support Straps and sandals can be added



Tray handrail full width

CODE GB010 - GB012

Helps child to stabilise upper limb Additionally can be used to attach toys



Footplate & heel huggies

CODE FP017 - FP019

Provides extra foot support Straps and sandals can be added



Stabilisers¹

CODE SB001 - SB002 Prevents sideways rocking

Extended side gables¹

CODE EG001 - EG002

Keeps child's legs within the chair



Moulded pelvic support²

CODE SP017 - SP019


Provides snug contoured support



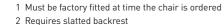
Samba style headrest

CODE HT014 - HT015

Provides extra support for the head Can be shaped by adjusting the sides Available in sizes 1 & 2



- 1 Must be factory fitted at time the chair is ordered
- 2 Available with Slatted and Plain backrests





hardrock all optional accessories



	Size 1	Size 2	Size 3	Size 4
Lower leg accessories	Code	Code	Code	Code
mobile base with push handle	MB010	MB010	MB012	MB012
footplate & heel huggies	FP016	FP017	FP018	FP019
stabilisers #	SB001	SB001	SB002	SB002
extended side gables #	EG001	EG001	EG002	EG002
Seat accessories				
pommel	PL020	PL020	PL021	PL021
4 point pelvic strap #	HN073	HN074	HN075	HN076
increased height backrest (extra 100mm) #	BK154	BK155	BK156	BK157
Tray accessories #				
tray handrail full width	GB009	GB010	GB011	GB012
padded tray insert (fitted top)	TR034	TR035	TR036	TR037
padded tray insert (fitted underneath)	TR030	TR031	TR032	TR033
front tray retaining strap	ST053	ST053	ST053	ST053
rear tray retaining strap	ST054	ST054	ST054	ST054
side tray retaining strap	ST055	ST055	ST055	ST055
Back & head accessories				
moulded pelvic support	SP016	SP017	SP018	SP019
trunk supports with straps	SP010	SP010	SP011	SP011
samba style headrest size 1	HT014	HT014	HT014	HT014
samba style headrest size 2	HT015	HT015	HT015	HT015
Cushions				
25mm pelvic cushions (pair)	CS138	CS139	CS140	CS141
38mm pelvic cushions (pair)	CS142	CS143	CS144	CS145
50mm pelvic cushions (pair)	CS146	CS147	CS148	CS149
62mm pelvic cushions (pair)	CS150	CS151	CS152	CS153
75mm pelvic cushions (pair)	CS154	CS155	CS156	CS157
25+25mm pelvic cushions (pair)	CS210	CS211	CS212	CS213
38+25mm pelvic cushions (pair)	CS221	CS222	CS223	CS224
50+25mm pelvic cushions (pair)	CS214	CS215	CS216	CS217
62+25mm pelvic cushions (pair)	CS218	CS219	CS220	CS221

Must be factory fitted at time the chair is ordered



heathfield

The perfect start

Heathfield is the perfect starter chair for children from 2 years old to young adults who require minimal levels of postural support when seated. Its unobtrusive design means that it fits well into nursery, school and home environments.

Meeting your child's needs

The Heathfield and its many accessories work in partnership together to provide support and comfort for your child. We recognise that every child is different and the numerous configurations of the Heathfield will ensure that the chair is tailored to your child's needs.



a simple chair with lots of answers. A favourite at school and home

A natural choice

We believe in wood as a natural material for our chairs. Wood is extremely durable and it holds a contemporary beauty that makes it aesthetically pleasing whilst being environmentally friendly. Our timber comes from sustainable sources and offers thermal properties that make it warm to the touch. Antibacterial agents are added as part of our processing.



Picture shows quick release tray and skis



buy online

Standard key features



Heathfield technical data

all dimensions in mm unless otherwise stated

Adj Arm Code	Fixed Arm Code	Size	Seat height*	Width	Seat depth	Back height	Max user weight (kg)	Product weight (kg)
6901	6911	1	180-230	240	180-240	250	25	5
6902	6912	2	200-300	280	220-310	280	45	6
6903	6913	3	240-370	325	260-340	320	50	8
6904	6914	4	290-390	365	320-400	365	60	16
6905	6915	5	325-425	435	370-460	420	70	20
4904	6916	6	395-5/5	/35	/50 <u>-</u> 550	420	85	2/4

The Heathfield chair comes complete with a buckle pelvic strap.



heathfield optional accessories




SkisCODE SK001 - SK006
Provides greater stability



Reversible footboard
CODE FB006 - FB011
Foot support that prevents
unwanted chair movement



Footplate & straps¹
CODE FP001 - FP005
Ensures feet are firmly in position



Mobile dolly baseCODE DL006 - DL011
Enables easy manoeuvrability



Tray²
CODE TR071 - TR074 & TR005
Promotes trunk support and can be used for activities, playing and feeding



Quick release tray²
CODE TR101 - TR104
The tray comes in white and only available on chairs sizes 1-4



Ski & half footrestCODE SK012 - SK017
Provides foot support and offers greater stability



Ski & full footrest
CODE SK023 - SK028
Provides foot support and offers
greater stability



Adjustable footrest

CODE FR005 - FR009

Easy to adjust footrest

The sides of the footrest help to keep feet within the chair

The chair is available with fixed arms or adjustable arms. You can also choose from a contoured or flat seat.

^{*} Height of chair with contoured seat. The height with a flat seat is 25mm less

 $[\]ensuremath{\mathsf{1}}$ Available on mobile dolly base, reversible footboard and skis with full footrest

² Heathfield chair sizes 1 & 2 must have a suitable stabiliser e.g. footrest/dolly/skis in order to accommodate tray

heathfield

optional accessories



Independent adjustable footrest

CODE 4187

Portable, height and angle adjustable Solid support for the feet Can be used with a variety of products



Kicking board¹ CODE KB001 - KB005

Maintains foot position Recommended for a child who wraps feet around chair legs



Independent adjustable split seat1

CODE SE031 - SE034

Accommodates leg length discrepancy Only available with sizes 3 - 6 chairs



Minimum raise mobile base

CODE MB005 - MB008 Facilities standing transfer Easy to move Only available with sizes 3 - 6 chairs



Tray handrail full width

CODE HR001 - HR003 Helps to stabilise upper limbs Additionally can be used to attach toys



Knee blocks²


CODE KN001 Maintains knee position Encourages hip abduction Only available with sizes 3 - 6 chairs



Pommel

CODE PL001 - PL002 or PL013 -

Encourages hip abduction





heathfield

optional accessories



Lumbar pad PD001 - PD005

Maintains pelvic position



Higher backrest in lieu of standard

CODE BK170 - BK174 Provides extra support to the back when required



Sacral pad

CODE PD012 - PD016 Assists in maintaining pelvic position



Pelvic cushions - double thickness (pair)1

CODE CS050 - CS090 Decreases seat width Available in various sizes



Pelvic cushions - single thickness (pair)2

CODE CS005 - CS045 Provides hip and thigh support Available in various sizes



Pelvic wedge cushions (pair)³

CODE CS095 - CS126 Provides additional support Available in various sizes



Adjustable height push handle

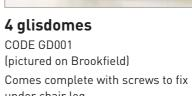
(also available in fixed height*)4

CODE PH010 - PH015 *CODE PH004 - PH009

Adjusts to achieve optimum push position. To be used in conjunction with a Mobile dolly base or Minimum raise mobile base



Comes complete with screws to fix under chair leg





¹ Must be factory fitted at the time this product is ordered

² Available on Mobile dolly base, Reversible footboard and Skis with half & full footrest

³ Heathfield chair sizes 1 & 2 must have a suitable stabiliser e.g. Footrest/Dolly/Skis in order to accommodate Tray.

heathfield all optional accessories



	Size 1	Size 2	Size 3	Size 4	Size 5	Size 6
Lower leg & seat accessories	Code	Code	Code	Code	Code	Code
skis		SK002		SK004		SK006
ski & half footrest	SK001 SK012	SK013	SK003 SK014	SK015	SK005 SK016	SK006 SK017
	SK012	SK024	SK025	SK026	SK027	SK017
ski & full footrest						
reversible footboard	FB006	FB007	FB008	FB009	FB010	FB011
adjustable footrest	FR005	FR006	FR007	FR008	FR009	FR009
independent adjustable footrest	4187	4187	4187	4187	4187	4187
kicking board	KB001	KB002	KB003	KB004	KB005	KB005
mobile dolly base	DL006	DL007	DL008	DL009	DL010	DL011
minimum raise mobile base			MB005	MB006	MB007	MB008
footplate and straps ¹	FP001	FP002	FP003	FP004	FP005	FP005
knee blocks	KN001	KN001	KN001	KN001		
pommel	PL001	PL002	PL013	PL014	PL014	PL014
independent adjustable split seat #			SE031	SE032	SE033	SE034
4 glisdomes complete with screws	GD001	GD001	GD001	GD001	GD001	GD001
Tray accessories						
quick release tray	TR101	TR102	TR103	TR104		
wooden tray	TR071	TR072	TR073	TR074	TR005	TR005
tray handrail full width	HR001	HR001	HR002	HR002	HR003	HR003
tray handrail half width	HR004	HR004	HR004	HR004	HR004	HR004
Back accessories						
higher backrest in lieu of standard #	BK170	BK171	BK172	BK173	BK174	BK174
Cushions (for adjustable arm chairs only)						
25mm pelvic cushions (pair)	CS005	CS005	CS006	CS007	CS008	CS009
38mm pelvic cushions (pair)	CS014	CS014	CS015	CS016	CS017	CS018
50mm pelvic cushions (pair)	CS023	CS023	CS024	CS025	CS026	CS027
62mm pelvic cushions (pair)	CS032	CS032	CS033	CS034	CS035	CS036
75mm pelvic cushions (pair)	CS041	CS041	CS042	CS043	CS044	CS045
25 + 25mm pelvic cushion (pair)	CS050	CS050	CS051	CS052	CS053	CS05
38 + 25mm pelvic cushion (pair)	CS230	CS231	CS232	CS233	CS234	CS235
50 + 25mm pelvic cushion (pair)	CS077	CS077	CS078	CS079	CS080	CS081
62 + 25mm pelvic cushion (pair)	CS086	CS086	CS087	CS088	CS089	CS090
75 + 50mm pelvic wedge cushion (pair)	CS095	CS095	CS096	CS097	CS098	CS099
75 + 62mm pelvic wedge cushion (pair)	CS104	CS104	CS105	CS106	CS107	CS108
75 + 75mm pelvic wedge cushion (pair)	CS113	CS113	CS114	CS115	CS116	CS117
75 + 100mm pelvic wedge cushions (pair)	CS122	CS122	CS123	CS124	CS125	CS126
Other accessories						
groin harness	HN039	HN039	HN040	HN040	HN041	HN041
four point harness	HN001	HN002	HN003	HN003	HN004	HN004
waistcoat harness	HN009	HN009	HN010	HN010	HN011	HN011
adjustable height push handle	PH010	PH011	PH012	PH013	PH014	PH015
fixed height push handle	PH004	PH005	PH006	PH007	PH008	PH009

[#] Must be factory fitted at the time of order





¹ Available on mobile dolly base, reversible footboard and skis with full footrest

indiGO



Social integration

IndiGO is a smart and stylish chair, ideal for use by teenagers both at school and at home. While delivering the necessary comfort and postural support through its discreet built-in thoracics and lumbar prompt, the chair is also designed to integrate seamlessly into any classroom environment.

Promoting independence

IndiGO has been designed for teenagers with mild to moderate postural needs, who want to achieve enhanced independence from their chair. The user operated brake, for instance, puts the user in control of applying and releasing the brakes without needing assistance instantly giving them a sense of independence.

The brake can be fitted on either the left hand or right hand side.

Customisable solution

IndiGO is customisable, in either black or blue and either size 4 or size 5, to the needs of the user. For children with moderate needs, we offer a range of accessories that promote correct seating posture. A full range of accessories can be found on page 34-35. The chair has been designed with both the therapist's and the child's needs in mind. All adjustments can be made easily and mostly without tools.

for older children in school or college






designed for teenagers with mild to moderate postural needs, who want to achieve enhanced independence

Choice of base and back

IndiGO now has the option of an electric hi-lo base (as pictured below and right), making height adjustments simple and easy.

IndiGO has two available back sizes: a low back and a high back. The low back has been designed with social integration in mind and is best suited to a child with mild needs. The high back is more appropriate for a child who may need a harness or extra physical support.



Pictured: indiGO on an optional electric hi-lo base with a flip-up footrest



Pictured: an indiGO on an optional electric hi-lo base with a flip-up footrest

Standard key features

Lumbar support

IndiGO's adjustable lumbar prompt allows the therapist to change the shape of the seat back in this region and provide a more comfortable position for the user.

Flip away armrest

The armrests are height adjustable and can also flip away when they are not needed. This is particularly beneficial when self-transferring from one chair to another.

Contoured seat

The keystone to posture management is the pelvis and IndiGO's contoured seat helps to ensure that it is correctly positioned.

Thoracic support

The thoracic supports are adjustable, with an allen key, to give the user just the amount of support they need. The lumbar is the region of the spine between the diaphragm and the pelvis, which supports the most body weight and is the most flexible.

indiGO technical data

all dimensions in mm unless otherwise stated / see following page for chair product codes

	0.0	•	
Measurement	Size 4	Size 5	Size 6
Seat height from floor	490 - 650	490 - 650	490 - 650
Seat height from floor (hi-lo base)	510 - 760	510 - 760	510 - 760
Seat depth	340 - 420	390 - 470	440 - 520
Seat width	440	490	490
Seat angle (prone - supine)	87 - 100	87 - 100	87 - 100
Back angle (prone - supine)	90 - 105	90 - 105	90 - 105
Low back height	420 - 500	420 - 500	420 - 500
High back height	560 - 640	560 - 640	560 - 640
Headrest height from top of the backrest	100 - 200	100 - 200	100 - 200
Armrest height	190 - 250	190 - 250	190 - 250
Seat to footrest	340 - 490	340 - 490	340 - 490
Footprint	900 x 740	900 x 740	900 x 740
Max user weight (kg)	100	100	100
Product weight (kg)	27	30	30

	Size 4 product codes	Size 5 product codes	Size 6 product codes
standard seat & low back	11114	11115	11116
standard seat & high back	11214	11215	11216
office version low back	12114	11215	11216
office version high back	122114	122115	122116
standard seat & low back - hi-lo	11134	11135	11136
standard seat & high back - hi-lo	11144	11145	11146

Instructional video available online

indiGO optional accessories



Flip-up footrest CODE FR055 Flips up independently Height adjustable



Flat headrest
CODE HT026
Provides extra head support
Height, angle, depth adjustable



Multi-grip headrest
CODE HT027
Can be shaped by adjusting the sides
Height, angle, depth adjustable



PommelCODE PL035
Encourages hip abduction







Accessories	Size 4 Code	Size 5 Code	Size 6 Code
flip-up footrest	FR055	FR055	FR055
pommel	PL035	PL035	PL035
flat headrest	HT026	HT026	HT026
multi-grip headrest	HT027	HT027	HT027
indiGO teenage harness *	HN243	HN243	HN243
indiGO teenage harness with the zip * *high back only	HN244	HN244	HN244
Office Version indiGO	Size 4 Code	Size 5 Code	Size 6 Code
office version low back	12114	12115	12116
office version high back	12214	12215	12216

indiGO comes with two options of back; you can choose from a high or a low back. indiGO comes complete with pelvic lap strap, flip away armrests and user operated brakes. You can also choose from two colours: black or blue.



juni



Numerous benefits

Whether in the classroom, nursery, or at home, better posture whilst seated creates a more positive experience for your child; fine motor skills develop, confidence increases and the ability to engage and learn becomes easier.

The Juni comes in three vibrant colours and the contemporary appeal helps to promote social inclusion.

Posture at its foundation

Juni's seat and backrest both provide unique contouring. This promotes better posture, gives higher levels of comfort and helps your child feel more secure and stable in the Juni. It is our vibrant chair for children who require minimal levels of postural support when seated.

Highly adjustable

We understand that your child's needs change during each stage of growth and development. Seat height and depth as well as armrest height can all be easily adjusted. The backrest can be reclined by 5° increments (from 95° to 105°), whilst it also features an unique built-in lumbar support.

our vibrant chair
providing unique
contouring, for mild
to moderate postural
support from 18mths old









Juni technical data

all dimensions in mm unless otherwise state

Size	1	2	3	4
Height	160-220	200-280	240-340	300-400
Width	240	280	325	365
Depth	180-240	220-300	260-360	320-420
Back height	260	290	325	400
Back angle (°)	95/100/105	95/100/105	95/100/105	95/100/105
Max user weight (kg)	30	40	50	60
Product weight (kg)	4	6	8	10
Colour options	Codes			

16011 16012 16013 16014 16024 16021 16022 16023 Blue 16031 16033 16034 16032 16041 16042 16043 16044

The Juni chair comes with contoured seat and backrest, built-in lumbar support, pelvic lap strap, height and depth adjustable seat, height adjustable armrests as well as angle adjustable backrest as standard.



optional accessories



Skis CODE SK101 - SK104 Helps to stabilise and prevent chair movements



Sliding footrest² CODE DL111 - DL114 Provides foot support Slides backwards to give clearance to facilitate standing transfer



Side support cushions³ Provides hip and thigh support Available in 25mm and 50mm



Ski & footboard¹ CODE SK111 - SK114 Provides foot support and offers greater stability



Quick release tray Patent applied for CODE TR101 - TR104 The tray is available in white



Footrest CODE FR051 - FR054 Available in 4 sizes

1 Raisers are also available in either 12mm (CODE: RA049 – RA052) or 24mm (CODE: RA045 – RA048)

 $3\ \mathsf{Codes}\ \mathsf{vary}\ \mathsf{depending}\ \mathsf{on}\ \mathsf{the}\ \mathsf{colour}\ \mathsf{and}\ \mathsf{size};\ \mathsf{please}\ \mathsf{contact}\ \mathsf{us}\ \mathsf{directly}\ \mathsf{or}\ \mathsf{see}\ \mathsf{our}\ \mathsf{price}\ \mathsf{list}\ \mathsf{for}\ \mathsf{all}$

2 Sliding footrest can only be used in conjunction with the mobile skis



Mobile skis CODE DL101 - DL104 Gives clearance to facilitate standing transfer



push handle CODE PH101 - PH104 Adjusts to achieve optimum push position



4-point harness³ Provides trunk support Available in 3 colours & 4 sizes



Pommel Code PL111 - PL132 Encourages hip abduction




Dolly Base

Juni chair

CODE PH101 - PH104

Available in 4 sizes

Colour Ranges



	Size 1	Size 2	Size 3	Size 4
Lower leg & seat accessories	Code	Code	Code	Code
skis	SK101	SK102	SK103	SK104
mobile skis	DL101	DL102	DL103	DL104
skis & footboard	SK111	SK112	SK113	SK114
sliding footrest (for use with mobile skis)	DL111	DL112	DL113	DL114
height adjustable push handle	PH101	PH102	PH103	PH104
juni footrest	FR051	FR052	FR053	FR054
juni extended outriggers	LG153	LG154	LG155	
pommel - black	PL141	PL141	PL141	PL142
Tray accessories				
quick release tray	TR101	TR102	TR103	TR104
Cushions				
25mm side support cushions - red	CS511	CS511	CS512	CS512
25mm side support cushions - lime	CS521	CS521	CS522	CS522
25mm side support cushions - blue	CS531	CS531	CS532	CS532
25mm side support cushions - black	CS541	CS541	CS542	CS542
50mm side support cushions - red	CS611	CS611	CS612	CS612
50mm side support cushions - lime	CS621	CS621	CS622	CS622
50mm side support cushions - blue	CS631	CS631	CS632	CS632
50mm side support cushions - black	CS641	CS641	CS642	CS642
25mm + 25mm double cushions - red	JC001	JC001	JC004	JC004
25mm + 25mm double cushions - lime	JC002	JC002	JC005	JC005
25mm + 25mm double cushions - blue	JC003	JC003	JC006	JC006
25mm + 25mm double cushions - black	JC007	JC007	JC008	JC008
50mm + 25mm double cushions - red	JC051	JC051	JC054	JC054
50mm + 25mm double cushions - lime	JC052	JC052	JC055	JC055
50mm + 25mm double cushions - blue	JC053	JC053	JC056	JC056
50mm + 25mm double cushions - black	JC057	JC057	JC058	JC058
Harnesses				
4 point harness - red	HN211	HN212	HN213	HN214
4 point harness - lime	HN221	HN222	HN223	HN224
4 point harness - blue	HN231	HN232	HN233	HN234
4 point harness - black	HN251	HN252	HN253	HN254





juni extras

We work in close collaboration with therapists, parents and children to ensure that our products meet and surpass your expectations. Through your valuable feedback the Juni also has the following optional extras: highly adjustable Juni Table, Juni Hi & Lo Boosters and Juni Hi-lo Base to overcome height issues at home, nursery & school. See all Juni accessories on pages 38 and 39.

Juni extras to help overcome height issues at home, nursery & school

Juni Hi-lo Base

We understand the challenges of the classroom and home environment. Height adjustment is now easy with our Juni Hi-lo Base using the gas assisted lift. The slimline footprint of the base makes this the ideal solution to fit under most classroom desks. So now, you can use your Juni chair together with the Juni Hi-lo Base by simply attaching it to the plate on top of the base; or use the chair independently where height adjustments are not needed.

Only suitable for Juni chairs size 1 & 2.



Juni Hi-lo Base technical data

all dimensions in mm unless otherwise stated

Size of Juni	1	2
Seat height from floor	160 - 570	200 - 570
Lower leg length to footrest	160 - 220	200 - 280
Push handle height	500 - 1000	500 - 1000
Base length and width	650 x 520	650 x 520
Max user weight (kg)	30kg	40kg
Product weight (kg)	10.5kg	10.5kg

Colour	1	2
Red footrest	HL111	HL112
Lime footrest	HL121	HL122
Blue footrest	HL131	HL132
Natural footrest	HL141	HL142
Black footrest	HI 151	HI 152

juni extras

Juni Table

The Juni table offers two key benefits; the legs are adjustable so your child can work or play at the correct height and the table folds, which allows for easy storage. Available in a variety of colours this is the perfect companion to your favourite Juni chair.



Juni table technical data

all dimensions in mm unless otherwise stated

1	2
310-450	400-600
700	780
530	590
60	60
8	10
	310-450 700 530 60

Colour	Code		
Red top	2411	2412	
Lime top	2421	2422	
Blue top	2431	2432	
Natural top	2441	2442	

Juni Boosters

Our Hi Booster is perfect for the breakfast bar or for feeding your child without crouching or kneeling. Our Lo Booster allows for sitting your child at the dinner table or giving your child extra height.

Hi & Lo Boosters come complete with a black 5-point harness and are also available with castors*. The Juni Boosters accommodate Juni chair size 1 and 2 only. Please visit our websites for more details.



Juni Boosters technical data

all dimensions in mm unless otherwise stated

Booster Type	Lo Booster	Hi Booster
Size of chair on booster	1 & 2	1 & 2
Seat height	670-770	870-970
Footprint open	520 x 520	520 x 640
Folded size	520 x 340 x 700	520 x 420 x 930
Max user weight (kg)	40	40
Product weight (kg)	7	8

Colour			Codes	
	Size 1	Size 2	Size 1	Size 2
Red	JB111	JB121	JB112	JB122
Lime	JB211	JB221	JB212	JB222
Blue	JB311	JB321	JB312	JB322
Natural	JB411	JB421	JB412	JB422
Black	JB511	JB521	JB512	JB522



samba

Tailored to special needs

The Samba is a versatile chair; it can cater for a wide array of conditions (from mild to complex) and can have as much or as little posture support as required by your child.

When sitting a child in our chairs we always start at the foundation, this is the pelvis. The Samba's 4-point pelvic strap is a key feature, as it allows us to anchor the pelvis in the correct anterior tilted seated position, this can help with preventing sacral sitting and is so easy to adjust.

The Samba now comes with the new easy to use plastic tray that features on the Asiento.

Promoting postural control

If your child needs a high level of postural control we may recommend the soft cross harness. This harness promotes spine control by stabilising the shoulders, instead of the more traditional approach of using conventional laterals. For greater alignment support the Soft Cross harness can be used in conjunction with the 4-point pelvic strap.

A multi-height solution

The Samba provides an impressive seat height range of 295mm. The seat height ranges from 310mm – 605mm, this makes it an ideal solution for children that study, play and live in a multi-height environment.

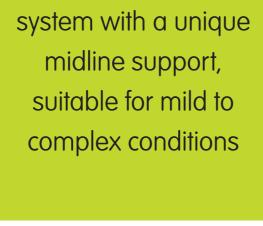
Understanding posture

The Samba has an unique approach to managing posture. It does this effectively by using the contours of the seat and backrest, as opposed to hard intervention. The contouring can be tailored to the needs of your child by adding or taking away the foam inserts. The contours in the backrest have a subtle, but effective way of holding your child in a good mid-line position, without the intervention of using fixed laterals.









a versatile seating



Tilt in space

If your child needs to be hoisted, the Samba can be tilted back, this is to enable a safe and controlled transfer, even if your child extends.

The tilt in space is easy to operate by using the safety catch and the lever.



Standard key features



Controlled tilt



4 point pelvic strap



Contoured seat



Height adjustable footrest & sandals

Samba technical data

all dimensions in mm unless otherwise state

Instructional video available online

Size	1	2	3	4
Code	8801	8802	8803	8804
Tilt in space (°)	12 - 25	12 - 25	12 - 25	12 - 25
Seat height	310 - 605	310 - 605	310 - 605	310 - 605
Seat depth	180 - 280	245 - 340	300 - 400	375 - 500
Seat width	300	340	340	390
Lower leg length to footrest	150 - 170	200 - 250	255 - 335	310 - 460
Back angle (°)	6 - 18	6 - 18	6 - 18	6 - 18
Back height	360 - 400	420 - 460	470 - 540	480 - 560
Armrest height ¹	220-320	220-320	220-320	220-320
Armrest angle (°)	39	39	39	39
Armrest height adjustment	90	90	9-	90
Overall chair height ²	670 - 1005	740 - 1060	790 - 1110	910 - 1240
Base length and width	650 x 510	650 x 510	650 x 510	650 x 510
Tray size	580 x 530	625 x 530	625 x 530	675 x 585
Max user weight (kg)	80	80	80	80
Product weight (kg)	31	34	35	38

¹ Measured from the flo

² Measured from the floor to the top edge of the chair back

samba hi-lo

With the addition of the electric hi-lo base, the samba chair reaches new heights and can be easily operated by the user or carer.

Postural support

Samba hi-lo has all of the postural support and customisation options featured on the standard Samba, meaning that each chair can be adjusted to suit the unique needs of the user to help reach an optimal sitting position.

Height

The Samba hi-lo provides an impressive seat height range of 440-645mm on size 1 and 440-640mm on sizes 2-4. This makes it an ideal solution for children and teenagers that study, play and live in multi-height environments.

Usability

The chair's excellent functionality makes it great for the classroom. Using a powerful actuator and user-operated remote control, the Samba hi-lo can be smoothly raised or lowered to suit various activities – improving engagement and inclusivity.





Samba hi-lo technical data

all dimensions in mm unless otherwise stated

Size	1	2	3	4	5
Code	8811	8812	8813	8814	8815
Tilt in space (°)	15-25	15-25	15-25	15-25	15-25
Seat height	445-645	440-640	440-640	440-640	440-640
Seat depth	180-280	245-340	300-400	375-500	450-600
Seat width	300	345	345	400	450
Lower leg length to footrest	150-170	200-250	255-335	310-460	310-460
Back angle (°)	42887	42887	42887	42887	42887
Back height	365-405	430-470	490-530	490-570	520-600
Armrest height ¹	300 max				
Chair footprint (mm)	715 x 615				
Tray size	580 x 530	625 x 530	625 x 530	625 x 530	625 x 530
Max user weight (kg)	80	80	80	80	80

¹ Measured from the floor

samba optional accessories

the chair is easily

operated making it

ideal for the classroom

Instructional video available online



Soft cross harness CODE HN056 - HN059



Shoulder harness CODE HN027 - HN030 Must be used with the mid line support (sheepskin pad removed to connect to harness)



Elbow protectors CODE EL001 Assists in maintaining elbows in a forward position



Mid line support harness CODE HN023 - HN026 Comes with sheepskin pad



ports (pair)1 CODE HN061 - HN064 (fixed) CODE HN065 - HN068 (flexi) Provides extra trunk support

Swing away lateral sup-



Thigh guides¹ CODE TG004 - TG005 Provides thigh and hip support



Samba style headrest CODE HT014 - HT015 Provides extra head support Can be shaped by adjusting the sides Available in 2 sizes



Rumba style headrest CODE HT016 - HT017 Provides extra head support Available in 2 sizes



Flip up footrest1 CODE FP025 - FP027 Provides foot support and flips up to give clearance for standing transfer Available for sizes 2, 3 and 4

samba all optional accessories



	Size 1	Size 2	Size 3	Size 4
Lower leg & seat accessories	Code	Code	Code	Code
flip up footrest #		FP025	FP026	FP027
thigh guides	TG004	TG004	TG005	TG005
pommel size 1	PL005	PL005	PL005	PL005
pommel size 2	PL006	PL006	PL006	PL006
elbow protractors	EL001	EL001	EL001	EL001
Tray accessories				
suspension rail	SR003	SR004	SR004	SR005
tray grab rail full width	GB004	GB005	GB005	GB006
Back accessories				
high back	BK148	BK149	BK150	BK151
rigid swing away lateral supports (pair)	HN061	HN062	HN063	HN064
flexi swing away lateral supports (pair)	HN065	HN066	HN067	HN068
soft cross harness	HN056	HN057	HN058	HN059
shoulder harness for the mid-line harness	HN027	HN028	HN029	HN030
mid-line support harness with sheepskin pad	HN023	HN024	HN025	HN026
Head supports/accessories				
whitmyer pro series interface plate	WM001	WM001	WM001	WM001
samba headrest size 1	HT014	HT014	HT014	HT014
samba headrest size 2	HT015	HT015	HT015	HT015
rumba style headrest size 1	HT016	HT016	HT016	HT016
rumba style headrest size 2	HT017	HT017	HT017	HT017

The powered Samba chair comes with 5-piece foam roll kit, 4-point midline pelvic strap, tray, ferndale style sandals, footrest and powered hi-low chassis.

 $\ensuremath{\text{\#}}$ Must be factory fitted at the time product is ordered















Meeting your childs needs

Every child is different. Strato provides maximum adjustability to meet both the needs of the child and the education environment. Strato's seat, lumbar prompt, armrests and footrest, all provides a wide range of adjustments without the need for tools e.g. the gas assisted height adjustment.

The chair also has an easy to read adjustment indicator to record user settings.

Space Saving

Strato has been designed with a slim line footprint to ensure it slides neatly under desks and tables.

You will be amazed at how much space you can save both in the class and at home.

Taking a different angle

Strato is an innovative classroom chair designed for children and young people from 2 years to young adults who are able to get in and out of their chair independently, but require minimal to moderate postural support when seated.

Strato seat

The uniquely contoured seat tilts forward to encourage anterior tilt of the pelvis for improved hip stability as well as trunk and lower limb alignment. The design based on the concept of 'straddle' not 'saddle', also aims to enhance function and cognitive development.

"Strato promotes a secure and stable forward leaning functional posture with an extended rather than flexed spine."

Pauline M Pope FCSP MSc BA SRP



Pictured: child using a Strato on the new electic hi-lo base











Standard key features



Pelvic strap



Contoured tilting seat



Height adjustable footrest Size 1 & 2 only

Personal pocket

Provides additional foot support

strato

optional accessories

Thigh guides CODE TG006 - TG008



Back with laterals CODE BK301 - BK302 Provides trunk support



strap CODE ST050 - ST052 Maintains hip position Front dual pull



Flip up footrest

standing transfer

(only for sizes +2, -3, 3, 4 & 5)

CODE FR043, FR144 - FR145

Flips up to give clearance to facilitate

Adjustable armrests (pair) CODE AR001 - AR002 Height and angle adjustable



Footrest

CODE FR042

(only for sizes 1 & 2)

Provides thigh and hip support



Personal pocket CODE MY001 Ideal for storing small items



Extension handle1 (only for sizes 1 & 2) CODE PH027 Perfect for pushing the chair Flips down when not required



Handy hooks CODE MY002 Ideal for hanging small items

Fizzy Lime - sizes 1 & 2

Black - sizes +2, -3, 3, 4 & 5

following colour options:

Colours

Strato Technical data all dimensions in mm unless otherwise stated

Picture shows size 2 in fizzy lime

The standard base is available in the The seat is now available in:

Lime Red

Blue Black

Size	1	2	+2	-3	3	4	5
Code (standard)	10041	10042	10243	10343	10043	10044	10045
Electric hi-lo	N/A	N/A	N/A	N/A	10143	10144	10145
Seat depth	220	260	260	300	300	350	400
Seat width	250	290	290	370	370	420	450
Seat height	270 - 400	270 - 400	335 - 435	335 - 435	385 - 525	385 - 525	465 - 635
Seat height (on elecric hi-lo)	N/A	N/A	N/A	N/A	410 - 658	410 - 658	410 - 658
Seat angle (°)	0-15	0-15	0-15	0-15	0-15	0-15	0-15
Distance between arms	240 - 300	300 - 360	300 - 360	370 - 470	370 - 470	420 - 550	440 - 550
Arm rest height	120 -160	120 -160	120 -160	170 -230	170 -230	170 -230	170 -230
Arm rest angle (°)	+12 to -12						
Seat to footrest height	180 - 280	180 - 280	270 - 350	270 - 350	270 - 350	330 - 420	400 - 500
Footprint	w400 - l490	w400 - l490	w550 - l650	w550 - l650	w550 - l650	w550 - l650	w670 - l660
Max user weight (kg)	40	40	80	80	80	80	90
Product weight (kg)	13	13.5	21.5	21.5	21.5	22	23

Instructional video available online

stratoall optional accessories




Accessories	Size 1 Code	Size 2 Code	Size 3 Code	Size 4 Code	Size 5 Code
user operated brakes #			U0B001	U0B001	U0B001
footrest	FR042	FR042	FR043	FR144	FR145
4 point pelvic dynamic strap	ST050	ST050	ST051	ST051	ST052
thigh guides	TG006	TG006	TG007	TG007	TG008
back with laterals	BK301	BK301	BK302	BK302	BK302
adjustable armrests (pair)	AR001	AR001	AR002	AR002	AR002
personal pocket	MY001	MY001	MY001	MY001	MY001
extension handle	PH027	PH027			
handy hooks	MY002	MY002	MY002	MY002	MY002
non tamper kit	AT001	AT001	AT002	AT002	AT002

Strato comes with pelvic strap, adjustable armrest and footrest. Sizes 1 & 2 come with additional handy hook, extension handle, personal pocket and fixed front castors as standard. Sizes 1 & 2 are available in fizzy lime and sizes +2, -3, 3, 4, 5 are available in black.

Must be factory fitted at the time the chair is ordered.

Strato Colour Range







zoomi/+

Perfectly customisable

With multiple options to cater for a variety of users, Zoomi can be uniquely configured to meet the needs of your child. We have put together 2 simple options:

- Standard Zoomi
- Zoomi +

Our standard Zoomi

The standard Zoomi is ideally suited to the classroom and home. Both the seat and footrest can be easily adjusted to the appropriate height and depth, allowing the chair to accommodate your child's needs as they grow. Also comes with lapstrap.

Zoomi +

Following collaboration with a number of therapists, we developed Zoomi +. Complete with low back padded cover, armrest, quick release tray, 5-point harness, flat padded seat, slotted footrest and mobile skis, it offers the ideal solution for children who require a little extra postural support and ideal for home use.

Benefits of Zoomi

- Economical seating solution
- Grows with your child
- Highly adjustable
- Tailored to the needs of your child
- Contemporary design
- Easy to clean
- Stable base with slimline footprint
- Can be used at home and in school
- Available in 3 vibrant colours

Zoomi seating system has been designed to grow with your child from 4mths to young adults



customisable one size fits all

buy online

Standard key features Zoomi +



Quick release tray



5 Point harness



Padded seat



Mobile skis

Zoomi technical data

all dimensions in mm unless otherwise stated

Zoomi	
Height range	110 - 615
Width	450
Depth	550
Back height	260
Back angle (°)	95/100/105
Frame height	810
Max user weight (kg)	85
Product weight (kg)	16

Zoomi +

Colour	Zoomi standard	Zoomi +	
Red	13011	13012	
Lime	13021	13022	
Blue	13031	13032	

Instructional video available online

zoomi/+ optional accessories



Thigh guides¹
CODE TG010 - TG012
Provides thigh and hip support
Can't be used with the contoured
seat




Mobile skis¹
CODE SK105 - SK107
Easy to move



Child surround¹
CODE SU001 - SU003
Converts the chair into a high chair
Provides safety & support



Armrest¹
CODE AR017 - AR019
Provides arm support
Used for the Quick release tray



Slotted footboard¹ CODE FB027 - FB029 Can be used with sandals




Transfer step¹CODE TS001 - TS003
Facilitates standing transfer



Low padded backrest¹ CODE BK188 - BK190 Gives higher levels of comfort

1 Codes vary depending on the colour



High padded backrest¹
CODE BK191 - BK193
Gives higher levels of comfort



Contoured padded seat¹
CODE SE054 - SE056
Promotes better posture
Gives higher levels of comfort

ZOOMI/+ all optional accessories



Accessories	Zoomi Code	Zoomi+ Code
mobile skis - red	SK105	
mobile skis - lime	SK106	
mobile skis - blue	SK107	
slotted footboard - red	FB027	
slotted footboard - lime	FB028	
slotted footboard - blue	FB029	
transfer step - red	TS001	TS001
transfer step - lime	TS002	TS002
transfer step - blue	TS003	TS003
flat padded seat - red	SE051	
flat padded seat - lime	SE052	
flat padded seat - blue	SE053	
contoured padded seat - red	SE054	SE054
contoured padded seat - lime	SE055	SE055
contoured padded seat - blue	SE056	SE056
pommel - red	PL032	PL032
pommel - lime	PL033	PL033
pommel - blue	PL034	PL034
thigh guides - red	TG010**	TG010
thigh guides - lime	TG011**	TG011
thigh guides - blue	TG012**	TG012
child surround - red	SU001	SU001
child surround - lime	SU002	SU002
child surround - blue	SU003	SU003
high padded backrest - red	BK191	BK191
high padded backrest - lime	BK192	BK192
high padded backrest - blue	BK193	BK193
low padded backrest - red	BK188	
low padded backrest - lime	BK189	
low padded backrest - blue	BK190	
armrest - red	AR017	
armrest - lime	AR018	
quick release tray - white	TR104*	

- * Quick release tray must be used with the Armrest accessory ** Thigh Guide can only be used with Flat Padded Seat

	Size 1	Size 2	Size 3	Size 4
Harnesses	Code	Code	Code	Code
5-point harness 4-point harness - red	HN228 HN211	HN228 HN212	HN228 HN213	HN228 HN214
4-point harness - lime	HN221	HN222	HN223	HN224
4-noint harness - hlue	HN231	HN232	HN233	HN234

Standard Zoomi

- Frame Low backrest
- Flat laminated seat
- Laminated footboard
- Lap strap

Zoomi +

- Frame
- Low padded backrest
- Armrest
- Quick release tray
- 5-point harness
- Flat padded seat
- Slotted footboard
- Mobile skis



4-point harness Provides extra trunk support





harnesses

Added support

All of our harnesses provide additional support to give your child maximum benefit from their chosen equipment.

Easy to adjust

Our harnesses can be easily adjusted to accommodate your child's needs and growth.

Postural benefits

The harness helps to maintain postural alignment in the upper body, which helps to promote functions in the upper limbs.

samba and hardrock harnesses

A choice of harnesses to ensure that your child maintains postural alignment.



Soft cross harness CODE HN056 - HN059



Shoulder harness for the mid-line harness CODE HN027 - HN030



Mid-line support harness with sheepskin pad CODE HN023 - HN026

heathfield, brookfield and combi harnesses



Teenage harness CODE HN051 - HN052 Available in 2 sizes

Bib harness

CODE HN045 - HN047

Available in 3 sizes

(padded)



Jacket (padded with zip) CODE HN042 - HN044 Available in 3 sizes

Waistcoat harness

CODE HN009 - HN011

(Heathfield/Brookfield)

CODE HN053 – HN055

Available in 3 sizes



Butterfly harness CODE HN049 Available in 1 size



4-point harness CODE HN001 - HN004 Available in 4 sizes for the Heathfield and Combi

CODE HN002 - HN004

Available in 3 sizes for

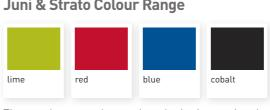
Brookfield



Available in 3 sizes



Groin harness CODE HN039 - HN041



These colours can be used on the juni, zoomi and zoomi +


Colours are a guide only and may vary due to limitations of the print process. Material samples are available upon request. Colour range may change without prior notice, we try to colour match where possible.

colours



bright and colourful

New Deluxe Colour Range



Our Deluxe range can be used on most products

Just Colour Range - Vinyl



Just Colour range can be used on most products

Juni & Strato Colour Range



seating standing toileting bathing changing showering desks tables sleeping therapy sensory moving handling

a helping hand around the World



always here to help

UK Contact Details:

telephone

+44 (0)1626 835552

emai

info@smirthwaite.co.uk

website

www.smirthwaite.co.uk

Smirthwaite Ltd

16 Wentworth Road, Heathfield, Newton Abbot, Devon TQ12 6TL











